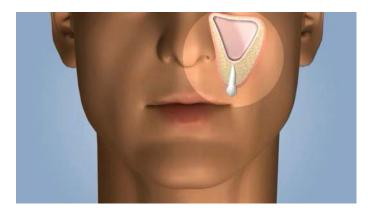
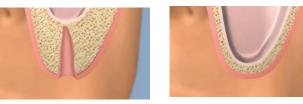
## The Implant Centre

## Bone Grafting - sinus graft

## The maxillary sinuses are located in the cheekbones below your eyes.



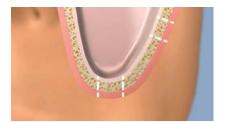
Tooth loss below the sinus leads to bone loss and over time the sinus will expand into the area previously occupied by bone and teeth.



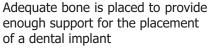
If a dental implant is placed into the inadequate bone, it will move, shift, and FAIL because there isn't enough stability to withstand forces of biting and chewing



A sinus graft begins with a temporary opening made in one of two possible areas.



An instrument then modifies the sinus to its previous position providing clearance for the placement of substitute bone.





f a dental implant



Over time, the implant and substitute bone will heal, creating a strong bond and stable foundation for your new replacement teeth.





The Implant Centre Limited

Copyright ImplantVision Communications LLC

5 Heath Square, Boltro Road, Haywards Heath, West Sussex, RH16 1BL t 01444 474 015 f 01444 474 853 info@theimplantcentre.com www.theimplantcentre.com